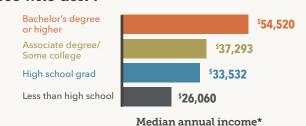
Success in Northmont High School is College + Career Readiness

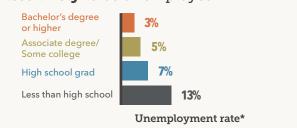
Issued March 2023



Montgomery County high school grads who earn bachelor's degrees make **48% more** than those who don't



Montgomery County residents with some college are **less likely** to be unemployed

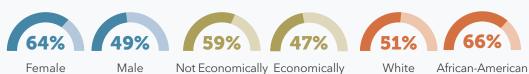


Who starts college?

39%

Male

Starts college, Northmont 2020-21 high school graduating class



Disadvantaged Disadvantaged

Who returns a second year?

Persists a second year, Northmont 2019-20 high school graduating class

59% Female



Not Economically Economically Disadvantaged Disadvantaged 48% 48% White African-American

Northmont students' college choices, 2021-22



Public College







MCESC



8 in 10 enrolled at an Ohio college (80%)

Almost **6 in 10** enrolled at Sinclair College or Wright State University (59%)

Source: National Student Clearinghouse with analysis performed by the MCESC and University of Dayton Business Research Group. All statistics are averages of multiple recent years, using the latest available data. *American Community Survey, 2021, 5-year Estimates Detailed Table B20004 and American Community Survey 2021, 5-year Estimates Subject Tables S2301. **Data are not available.

Almost **6 in 10** 2021 Northmont graduates enrolled in college the first year after graduation (56%)

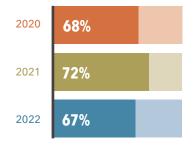
Almost **5 in 10** 2020 graduates returned to college a second year (48%)

5 in 10 students graduate from college within 6 years (50%)⁺



+Figures include only 2-year and 4-year college degrees not certificates or industry-recognized credentials.

FAFSA Completion



Almost 7 in 10 students completed a FAFSA (67%) in 2021-22



College enrollment of dual enrolled graduates

